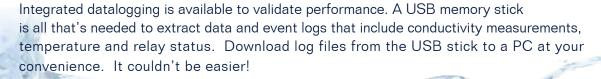
## Electrodeless Conductivity Controllers

## WEC/WDEC410 Series

The WEC/WDEC410 Series Single and Dual Input Electrodeless Conductivity Controllers measure conductivity of a solution via an encapsulated, noncontacting sensor to control replenishment pumps and alarms. They may be installed in a variety of very harsh chemical control applications, including oily cleaner baths, chromates, rinse tanks, fume scrubbers and other concentrated chemicals up to a conductivity of 1000 mS/cm.

Four conductivity ranges may be selected to configure the controller over a wide range of applications. Choice of measurement units is  $\mu$ S/cm, mS/cm, ppm and % concentration. The non-contacting, toroidal sensor technology is immune to thin coatings and the contamination and calibration problems that direct contacting sensors are prone to.







### **Summary of Key Benefits**

#### Dual Input Reduces Cost

WDEC can accept two electrodeless conductivity sensor inputs, allowing one controller to take the place of two, reducing cost and space requirements, and simplifying installation.

#### Versatility for a Broad Range of Applications

Choose PEEK sensors for higher temperature, more aggressive chemical applications, or CPVC sensors for lower temperature, less aggressive chemical applications. Both are available for in-line or submersible applications. On/Off and Time Proportional control modes are menu selectable.

#### Ideal for Harsh Environments

The rugged, NEMA 4X enclosure, combined with Walchem's electrodeless conductivity sensors, provides a waterproof system with no metallic parts exposed to wet or corrosive environments.

#### Built-in Safety Features

Programmable output limit timers prevent run-away chemical addition. Digital Interlock Input may be used from a flow switch or level input to prevent chemical addition based on a stagnant sample, or control of an empty tank. The alarm relay notifies plant personnel of alarm conditions as soon as they occur.

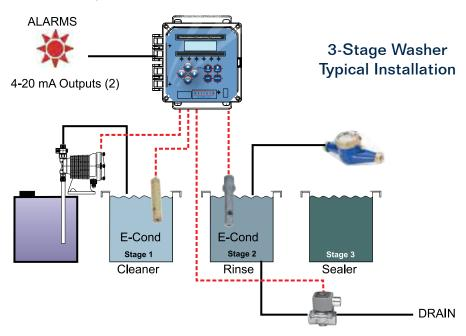
#### > Simple, Integrated Data Collection

Download stored data from the controller to a USB stick with the press of a button. Use the data to simply and easily validate system performance, document compliance, and reduce liability. The data and event logs show conductivity and temperature values, as well as accumulated chemical feed and alarm relay activation times.

WALCHEM

## Dimensions

#### WEC/WDEC410 Series | Electrodeless Conductivity Controller



#### Single or Dual Input

 One unit monitors two baths with control and alarm relay for each, resulting in considerable cost savings

#### Electrodeless sensor design

• Measures accurately over a wide dynamic range can can be used in applications from  $50\,\mu\text{S}$  to  $1000\,\text{mS}$ 

#### Time proportional and control option

- Selectable on front panel keypad
- Varies the pump or valve on time depending on deviation from set point

#### Self-diagnostics

 Monitor performance without taking the unit off-line, permitting faster troubleshooting and less downtime

#### **USB Flashstick Support**

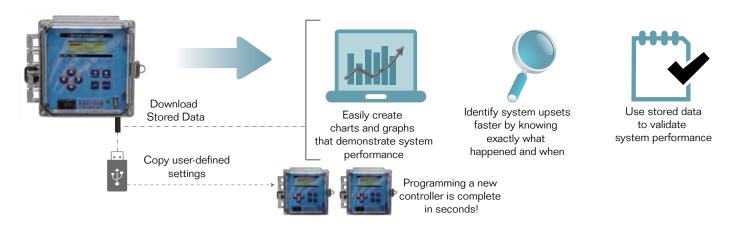
 Standard for data logs, event/relay and reset logs, and user configuration file import/export

#### Measurement Units

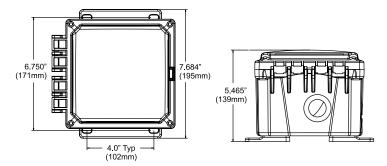
- Choice of  $\mu$ S/cm, mS/cm, ppm or % concentration
- % Concentration allows the user to enter up to 5 calibration data points

#### **USB** Features

Integrated datalogging collects analytical measurements at 10 minute intervals and captures all relay activations.



## **Specifications**



#### Mechanical (controller)

Enclosure Polycarbonate **NEMA Rating** NEMA 4X (IP65) 2 x 16 character backlit liquid crystal Display

**Ambient Temperature** 32 to 122°F (0 to 50°C) Storage Temperature -20 to 180°F (-29 to 80°C) Shipping Weight 18 lbs (8.2 kg) (approximately)

#### Measurement Performance

	Range	Resolution	Accuracy
Conductivity	50-1,000 μS/cm 1,000-10,000 μS/cm 10-100 mS/cm 100-1,000 mS/cm	1 µS 1 µS 0.1 mS 1 mS	± 3% of reading, ± 25% below 50 μS/cm ± 1% of reading, ± 25% below 1000 μS/cm ± 1% of reading, ± 25% below 10 mS/cm ± 1% of reading, ± 25% below 100 mS/cm
Temperature	32 to 212°F (0 to 100°C)	1° F (1° C)	± 1° F ( ± 1°C)

#### Inputs

Input Power

100-240 VAC, 50/60 Hz, 8A Fuse: 1.0 ampere, 5 x 20 mm

Input Signals

Conductivity: ±2000 mV Temperature Compensation: 100 kohm

Interlock (optional): Isolated, dry contact closure

required (i.e. reed switch)

#### **Agency Certifications**

Safety UL 61010-1:2012 3rd Ed.

CSA C22.2 No. 61010-1:2012 3rd Ed.

IEC 61010-1:2010 3rd Ed. EN 61010-1:2010 3rd Ed.

**EMC** IEC 61326-1:2005

EN 61326-1:2006

Note: For EN61000-4-6 & EN61000-4-3 the controller met performance criteria B.

\*Class A equipment: Equipment suitable for use in establishments other than domestic, and those directly connected to a low voltage (100-240 VAC) power supply network which supplies buildings used for domestic purposes.

#### **Sensor Specifications**

**CPVC** 

O-ring FKM (in-line mounting) Adapter CPVC (in-line mounting)

**Dimensions** 7" (178mm) L x 1.75" (44mm) diameter

Sensing Coil 0.5" (13mm aperture) **Temperature Limitations** 20° to 180°F (-5° to 80°C) Pressure Rating -15 to 140 psi (-0.1 to 0.98 MPa) Mounting Submersion: 1" NPTM thread In-line: 2" NPTM adapter

Cable 20 ft. (6 m) **Outputs** 

Mechanical Relays (5)

Internally powered relays switching line voltage 6A (resistive), 1/8 HP

All relays are fused together in one group, total current for this group must not exceed 6A

4 - 20 mA 1 or 2 (optional)

Internally powered Fully isolated

600 Ohm max resistive load Resolution .001% of span Accuracy ± 1% of reading

Sensor Power: ±5VDC, 5mA





**PEEK** 

PEEK N/A 316 SS

7" (178mm) L x 1.75" (44mm) diameter

0.5" (13mm aperture) 20° to 190°F (-5° to 88°C)

-15 to 250 psi (-0.1 to 1.75 MPa) 1" NPTM thread 2" NPTM adapter

20 ft. (6 m)

# Ordering Information

WEC410	_			U	
	voltage	output	sensor 1	USB	
WDEC410	-				U
	voltage	output	sensor 1	sensor 2	USB

#### Voltage

1 = 120 VAC, prewired

5 = Hardwired, cable glands

#### **Output**

 $N = No 4-20 \text{ mA} data output}$ 

4 = One (1) Isolated 4-20 mA output

2 = Two (2) Isolated 4-20 mA outputs

#### Sensors (Select 2 in alphabetical order for WDEC)

N = No sensor

#### 0.1 to 1.0 mS/cm

A = Submersion PEEK sensor

B = In-line PEEK sensor w/SS adapter

C = Submersion CPVC sensor

D = In-line CPVC sensor w/CPVC adapter

#### 1.0 to 10.0 mS/cm

E = Submersion PEEK sensor

F = In-line PEEK sensor w/SS adapter

G = Submersion CPVC sensor

H = In-line CPVC sensor w/CPVC adapter

#### 10.0 to 100 mS/cm

I = Submersion PEEK sensor

J = In-line PEEK sensor w/SS adapter

K = Submersion CPVC sensor

L = In-line CPVC sensor w/CPVC adapter

#### 100 to 1000 mS/cm

M = Submersion PEEK sensor

O = In-line PEEK sensor w/SS adapter

P = Submersion CPVC sensor

Q = In-line CPVC sensor w/CPVC adapter

#### **USB FEATURES**

U = Integrated datalogging, event/reset logging, and configuration file import/export



#### WebMaster®ONE

WebMasterONE is the most advanced online cooling tower and boiler controller in the water treatment industry. The flexible multi-I/O platform allows you to control multiple cooling towers, boilers, closed loops, and condensate lines with just one controller. An extensive assortment of integrated communications and data handling features are included that enable water treatment professional to provide more effective water management services to their customers.



#### **Metering Pumps**

The E-Class is the most innovative and comprehensive metering pump product line in the world. Over 50 years of pump experience and a commitment to superior mechanical design has led to development of many industry firsts, including 360 stroke-per-minute technology, IP67 waterproof construction, and the world's highest capacity solenoid metering pumps.



## WIND WebMaster® Industrial Water Controllers

Walchem's WebMaster Industrial (WIND) Controller sets a new standard for Industrial Water Treatment Controllers. WIND has a flexible multi-I/O platform, a wide range of analytical sensor measurement capabilities, and an extensive assortment of integrated communications and data handling features.



#### WebAlert® Remote Monitor

Walchem's WebAlert is the first stand alone remote monitoring device that can web enable your installed equipment without having to replace or upgrade it.



#### **ABOUT US**

Walchem integrates its advanced sensing, instrumentation, fluid pumping and communications technologies to deliver reliable and innovative solutions to the global water treatment market. Our in-house engineering is driven by quality, technology and innovation. For more information on the entire Walchem product line, visit: www.walchem.com.

