WMP-Series plastic-bodied magmeter





Industrial wastewater

discharge Grey water Well monitoring Irrigation Mining

Features

- No moving parts
- Minimal straight pipe required
- Battery or externally powered
- Built-in rate & total indicator
- Corrosion resistant
- Pulse output (WMP101 only)



Contact Your Supplier

The WMP-Series is a full-bore, plastic-bodied electromagnetic flow meter designed for flow and usage monitoring applications in 1, 2 and 3 inch pipe. The polypropylene flow tube offers corrosion resistance to a wide range of chemicals and fertilizers. It is light weight and easy to install or remove from the pipe for inspection.

With no moving parts, the magmeter permits unobstructed flow, minimizing flow disturbances and straight pipe requirements. The WMP-Series can be used in piping configurations where there is little space between the meter and an elbow or valve. The WMP-Series is resistant to wear from sand and debris found in ground or surface water. Since there are no bearings or propeller to wear out, maintenance and repair costs are kept to a minimum.

A hinged polyethylene cover is included that protects from dust and UV rays, while permitting easy access to the flow rate and total display. The electronics housing can be fitted with cross-drilled screws and seal wire for tamper-evidence. Flow rate and total can be displayed in a variety of units, customer-selected and factory-set.

The **WMP101** is externally powered via a 5-pin connector cable (20ft/6m) which also provides pulse output for use with a variety of Seametrics and other displays and controls for remote reading, data logging, pulse-to-analog conversion, and telemetry applications.

The **WMP104** is a battery-operated unit for use when pulse output is not required. The standard batteries are user replaceable with an approximate 1 year life depending on usage. An extended battery life option offers an estimated 2-4 year life depending on usage.

In the event of DC power loss, or when changing batteries, the WMP will retain internal settings and flow total.





Features

Polyethylene protective cover -

LCD rate and total indicator -

Powder-coated diecast aluminum electronics housing -

Cross-drilled screws (2) for tamper-evidence

316SS electrodes —

Corrosion-resistant glass-filled polypropylene body-Lightweight for easy handling



Seametrics Fitting Kit for 2 & 3 inch model

Specifications*

	1 2 2 .						
	1, 2, or 3 inch full port						
	1 inch NPTF, 2 or 3 inch flange clamps with 2 or 3 inch NPTF fitting kit						
	150 psi or 10.3 bar working pressure @ 70° F						
rature Range	Operating:	10° to 130° F (-12°	to 54° C), Non-operating	: -40° to 176° F (-40° to 80° C)			
	±1% of reading (between 10% and 100% of maximum flow) ±3% of reading (between cutoff and 10% of maximum flow)						
Minimum	1": 2.3 gpm (0.145 l/s) 2": 6 gpm (0.38			/s) 3": 14 gpm (0.88 l/s)			
Maximum	1": 110 gpm (6.94 l/s) 2": 300 gpm (18			9 l/s) 3": 670 gpm (42.3 l/s)			
Body	Glass-filled polypropylene						
Electrodes	316 stainless steel						
Electronics Housing	Power coated diecast aluminum						
Display Cover	Polyethylene						
	Rate			Total			
Digits	6			8			
Units	Gallons/Minute, Million Gallons/Day, Cubic Feet/Second, Cubic Feet/Minute, Liters/Second, Liters/Minute, Million Liters/Day, Cubic Meters/Minute, Cubic Meters/Hour			Acre-Feet, Acre-Inch, Gallons, Gallons x 1000, Cubic Feet, Liters, Megaliters, Cubic Meters, Cubic Meters x 1000			
	Cross-drilled screws and tamper-evident seal (optional)						
WMP101	10–30 Vdc @ 60 mA maximum (15 mA average) Note: Using an unregulated power supply > 18 Vdc may damage the meter due to AC line input voltage fluctuation.						
WMP104	 6 - AA 1.5V lithium cells, replaceable. Estimated life is 1 year depending on usage (standard) 2 - C 3.6V lithium batteries, replaceable. Estimated life is 2–4 years depending on usage (extended battery life opt) 						
nal (WMP101 only)	Current sinking pulse, opto-isolated, 32 Vdc maximum @ 10mA maximum						
Low Frequency (-PxU)	1 unit/pulse out, pulse width of 10 ms, depending on unit selection						
High Frequency (-HF)	1″	2″	3″	Pulse width 1.1 ms, min-max frequency, 3–150 Hz			
Pulse/Gal	80	30	13				
Pulse/Liter	21.14	7.93	3.44				
Empty Pipe Detection		Hardware/software, conductivity based					
	>20 microSiemens/cm						
	NEMA 3X, IP64						
tion (WMP101 only)	5-pin male circular connector, mates to industry standard cable						
	Maximum Body Electrodes Electronics Housing Display Cover Digits Units WMP101 WMP101 WMP104 al (WMP101 only) Low Frequency (-PxU) High Frequency (-HF) Pulse/Gal Pulse/Liter	150 psi or 1 rature Range Operating: ±1% of read ±3% of read Minimum 1": 2.3 gpm Maximum 1": 110 gpn Body Glass-filled Electrodes 316 stainles Electronics Housing Power coate Display Cover Polyethylen Maximum Rate Digits 6 Units Gallons/Mir Cubic Feet/ Cubic Feet/ Million Liter Cubic Meter WMP101 10–30 Vdc Q Note: Using fluctuation. WMP104 6 - AA 1.5V 2 - C 3.6V li opt) https://www.frequency (-PxU) 1 unit/pulse High Frequency (-PxU) 1 unit/pulse High Frequency (-PxU) 1 unit/pulse Hardware/s >20 microS >20 microS NEMA 3X, II	150 psi or 10.3 bar working pr rature Range Operating: 10° to 130° F (-12° t ± 1% of reading (between 10% ±3% of reading (between cuto Minimum 1": 2.3 gpm (0.145 l/s) Maximum 1": 110 gpm (6.94 l/s) Body Glass-filled polypropylene Electrodes 316 stainless steel Electronics Housing Power coated diecast aluminu Display Cover Polyethylene Rate Digits 6 Units Gallons/Minute, Million Gallor Cubic Feet/Minute, Liters/Second, Cubic Feet/Minute, Liters/Second, Cubic Feet/Minute, Liters/Day, Cubic Meter Cubic Meters/Hour Cross-drilled screws and tamp WMP101 10-30 Vdc @ 60 mA maximum Note: Using an unregulated priluctuation. WMP104 6 - AA 1.5V lithium cells, repla 2 - C 3.6V lithium batteries, re opt) hal (WMP101 only) Current sinking pulse, opto-iso Low Frequency (-PxU) 1 unit/pulse out, pulse width of this frequency (-PxU) High Frequency (-HF) 1" 2" Pulse/Liter 21.14 7.93 tion Hardware/software, conductiv >20 microSiemens/cm NEMA 3X, IP64 NEMA 3X, IP64	150 psi or 10.3 bar working pressure @ 70° F rature Range Operating: 10° to 130° F (-12° to 54° C), Non-operating ±1% of reading (between 10% and 100% of maximum ±3% of reading (between cutoff and 10% of maximum Minimum 1": 2.3 gpm (0.145 l/s) 2": 6 gpm (0.38 l/s) Maximum 1": 110 gpm (6.94 l/s) 2": 300 gpm (18.9) Body Glass-filled polypropylene Electrodes 316 stainless steel Electronics Housing Power coated diecast aluminum Display Cover Polyethylene Rate Digits 6 Units Gallons/Minute, Million Gallons/Day, Cubic Feet/Second, Cubic Feet/Second, Cubic Meters/Hour Cross-drilled screws and tamper-evident seal (optiona WMP101 10–30 Vdc @ 60 mA maximum (15 mA average) Note: Using an unregulated power supply > 18 Vdc marfluctuation. WMP104 6 - AA 1.5V lithium batteries, replaceable. Estimated life is 2 - C 3.6V ithium batteries, replaceable. Estimated life is 2 - C 3.6V lithium batteries, replaceable. Estimated life opt) hal (WMP101 only) Current sinking pulse, opto-isolated, 32 Vdc maximum Low Frequency (-PxU) 1 unit/pulse out, pulse width of 10 ms, depending on 10 mit/pulse out, pulse width of 10 ms, depending on 10 mit/pulse out, pulse width of 10 ms, depending on 10 mit/pulse out, pulse width of 10 ms, depending on 10 mit/pulse out,			

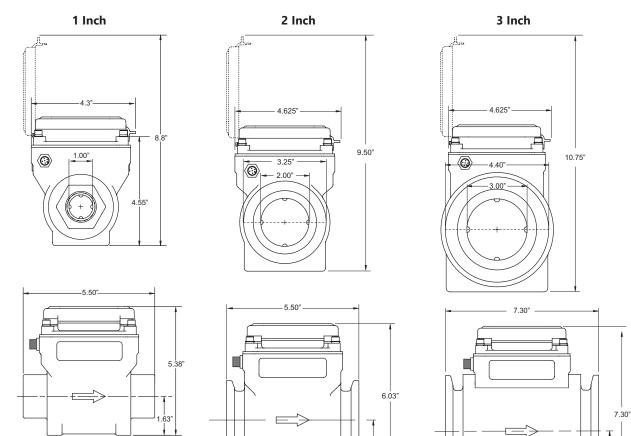
(800) 975-8153 (253) 872-0284 (253)

*Specifications subject to change • Please consult our website for current data (seametrics.com).

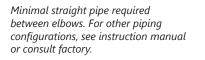


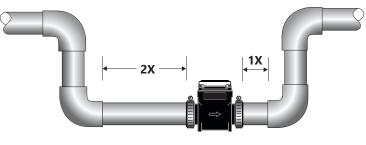
Dimensions

Dimensions shown without the Seametrics WMP Fitting Kit.



Straight Pipe Recommendations





2.03"

Flow Range

	1″		2	"	3″		
	Gal/Min	Liter/Sec	Gal/Min	Liter/Sec	Gal/Min	Liter/Sec	
Minimum	2.3	0.145	6	0.38	14	0.88	
Maximum	110	6.94	300	18.9	670	42.3	

2.625"



How to Order

MODEL	SIZE	OPTIONS	UNITS		
MODEL External Power = WMP101 Battery Power = WMP104	SIZE 1" = -100 2" = -200 3" = -300	OPTIONS Tamper-evident seal, screws, and wire = -32 Extended Battery Life = -133 (WMP104 Only) *High frequency output = -HF (WMP101 Only) BSP fittings = -93	Rate Gal/Min = GPM Liters/Sec = LPS Liter/Min = LPM Cu Ft/Sec = CFS Cu Ft/Min = CFM Cu Met/Min = CMM Mil Gal/Day = MGD Mil Lit/Day = MLD	<u>Total</u> Gal Gal x 1000 Cubic Feet Acre Inch Acre Feet Liter Mega Liters Cubic Meters Cu Met x 1000	= G = GT = CF = AI = AF = L = ML = CM = CMT
		*See specifications for default.	Consult factory for additional	l units.	

ACCESSORIES

Remote Rate and Total Indicator (DC powered) = FT430W (-HF Option Required, WMP101 Only)

Remote Rate and Total Indicator (Loop powered) = FT440W (-HF Option Required, WMP101 Only)

2" Fitting Kit, FNPT Flange Clamps = 101222

2" Fitting Kit, BSP Flange Clamps = 102203

- 3" Fitting Kit, FNPT Flange Clamps = 102073
- 3" Fitting Kit, BSP Flange Clamps = 102204

User is responsible for reviewing end use application with their supplier for product suitability.