Exploded View Drawing and Parts List

Model: TC-X252PT-NPT

Model Number: 1H00094MNA

Serial Number:

Service Code:

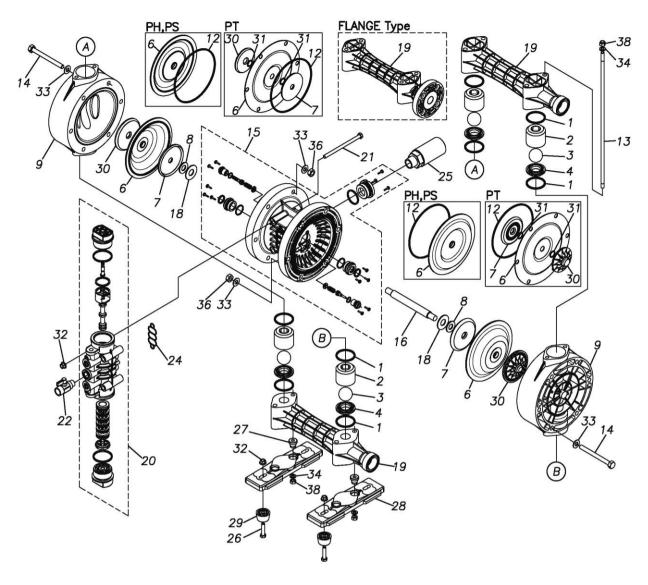
The part list and exploded view drawing as attached below indicate the full list of parts for the above mentioned pump model.

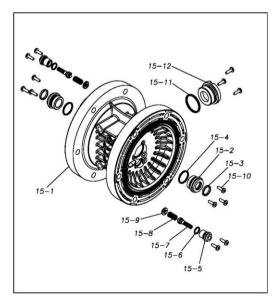
When ordering parts take care to select the correct model pump and required parts. Also be aware that models may change over time as improvements are made so cross-referencing the pumps serial number assembly date and service code are also recommended.

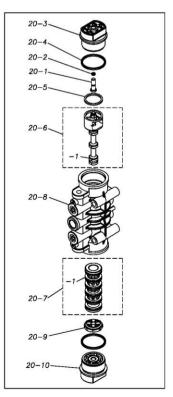
If you require specific spare parts you can also use this form to place your order.

For more information specific to your pump please refer to the pumps Service Book and Operation Manual available separately.

Please contact your Pump Distributor directly for more information.







Ref.No.	Parts No.	Description	Parts Component	Remark	Orde Qty
1	9S1TP0044	O RING P-44	8		
2	1H20039PB	VALVE STOPPER	4		
3	1H20019TM	BALL	4		
4	1H20040PM	VALVE SEAT	4		
6	1H20028T5	DIAPHRAGM	2		
7	1H20026TM	CENTER DISK	2		
9	1H20042PM	OUT CHAMBER	2		
12	9S1BG0145	O RING G-145	2		
13	1H30052MM	TIE ROD	4		
14	9B1291001	BOLT M10 × 110	12		
15	1H10003MK	BODY ASSEMBLY	1		
15-1	1H30014MB	BODY	1		
15-2	1H30018MM	THROAT BEARING	2	The parts of #15 are available with a set as [1H10003MK:BODY ASSEMBLY]. This is also available individually.	-
15-3	9S2BA0018	PACKING	2		
15-4	9S1BJ2023	O RING JASO-2023	2		
15-5	1H30019MM	PILOT VALVE SEAT	2		
15-6	9S1BP0011	O RING P-11	2		
	_				
15-7 15-8	1H10009MK 1H30020MM	PILOT VALVE ASSEMBLY SPRING	2		
15-9	1H30021MB	SPRING SEAT	2		
15-10	9T7225016	SCREW M5-16	13		
15-11	9S1BG0035	O RING G-35	1		
15–12	1H30022MP	BUSHING	1		
16	1H20037MM	CENTER ROD	1		
18	1H30016MB	CUSHION	2		
19	1H20044PN	MANIFOLD	2		
20	1H10004MN	MAIN VALVE ASSEMBLY	1		
20-1	1H30028MM	RESET BUTTON	1		
20-2	9S1BP0005	O RING P-5	1		
20-3	1H30029MB	CAP A	1	The parts of #20 are available with a set as	
20-4	9S1BP0045	O RING P-45	2	[1H10004MN: MAIN VALVE ASSEMBLY]. This is also available individually.	
20-5	1H30032MB	PACKING	1	available individually.	
20-6	1H10002MK	C SPOOL ASSEMBLY	1		
20-6-1	1H30023MM	SEAL RING	5	The parts of #20-6 are available with a set as [1H10002MK: C SPOOL ASSEMBLY]. This is also available individually.	
20-7	1H10006MK	SLEEVE ASSEMBLY	1	The parts of #20 are available with a set as [1H10004MN:MAIN VALVE ASSEMBLY]. This is also	
20-7-1	9S1BJ2030	O RING JASO-2030	6	available individually. The parts of #20-7 are available with a set as [1H10006MK: SLEEVE ASSEMBLY]. This is also available individually.	
20-8	1H10007MN	VALVE BODY ASSEMBLY	1	avanabie inuividually.	
20-9	1H30030MB	CUSHION	1	The parts of #20 are available with a set as	
20-10	1H30031MB	CAP B	1	[1H10004MN: MAIN VALVE ASSEMBLY]. This is also available individually.	
21	9B1290800	BOLT M8 × 130	4		
22	1H90002MN	BALL VALVE	1		
24	1H30017MB	VALVE BODY GASKET	1		
25	1H90003MK	SILENCER	1		
	9B1210835				
26		BOLT M8 × 35	4		
27	1H30058MB	SPACER	4		
28	1H30054MB	BASE	2		
29	1H30055MB	RUBBER FEET	4		
30	1H20046PM	CENTER DISK	2		
31	9S1TP0014	O RING P-14	4		
32	9N2210800	NUT M8	8		

■ Parts List TC-X252PT-NPT 1H00094MN

Ref.No.	Parts No.	Description	Parts Component	Remark	Order Qty
33	9W1211000	PLAIN WASHER M10	24		
34	9W1210800	PLAIN WASHER M8	8		
36	9N1611000	NUT M10	12		
38	9N1610800	NUT M8	8		

