EX90-SERIES

ELECTROMAGNETIC INSERTION FLOW SENSOR





APPLICATIONS

Municipal water
Water/Wastewater
treatment
Reuse/Reclaim water
Industrial processes
Cooling towers
Pump towers

Dewatering

Features

- No moving parts
- Economical
- Durable
- Easy to install
- Easy to maintain
- Pulse output standard
- 4 year battery life
- NSF/ANSI Standard 61
- Data logging (Optional)
- Telemetry ready for wireless meter reading. Solutions available now by our sister company Signal FIRE

The **EX90-series** battery powered, insertion electromagnetic flow meter is designed for use with conductive fluids in 4"–12" pipe. The EX90's stainless steel body allows the meter to operate in a wide range of temperatures, pressure, and corrosive or dirty environments.

The EX90 is highly suitable for difficult applications. With no moving parts, these meters can be used in "dirty water" applications where debris would foul a mechanical meter. If the EX90 meter is used with a programmable controller, the output signal can be fed direct, with no other conditioning required.

Rate and total units can be set via the front panel touch key pad by the user. Bidirectional flow is standard with totals available in forward total, reverse total, net total, batch forward total and batch reverse total.

The EX90 is battery powered with an output cable available for transmitting the pulse signal to remote devices. The EX90 can be ordered with a saddle or weld fitting designed to accommodate a wide range of pipe sizes and types while ensuring correct placement in the pipe.

The EX90 is also ideal for replacement of mechanical style propeller meters.

Contact Your Supplier



253.872.0284 seametrics.com



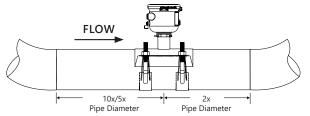
Specifications*

Pipe Size		4" to 12"				
Materials	Sensor Body	316 SS				
	Electrodes	Hastelloy				
	Housing	Powder-coated diecast aluminum				
	Electrode Cap	PVDF (Kynar®)				
	O-Ring	EPDM				
Temperature	Operating	10° to 140° F (-12° to 60° C)				
	Storage	-40° to 158° F (-40° to 70° C)				
	Fluid Temp.	32° to 200° F (0° to 93° C)				
Pressure		200 psi (14 bar)				
Flow Rate		0.5 - 4.5 m/sec (1.64 - 14.8 ft/sec) (Low flow cutoff .15 m/sec; .49 ft/sec)				
Calibration Accuracy	0.5 - 4.5 m/s (1.64-14.76 ft/sec)	+/- 2% of reading				
	0.3 - 0.5 m/sec (0.98 - 1.64 ft/sec)	+/- (2% of reading + 0.25% of full scale)				
Display	Туре	128x64 dot-matrix LCD				
	Digits	5 Digit Rate		8 Digit Total		
	Units	Rate Volume Units	Rate Time Units	Total Volume Units		
	Please Note: All meters are factory set for gallons per minute (GPM) rate and gallon total. If other units are required, they can be set in the field.	Gallons Liters Barrels (42 gallons) Cubic Feet Cubic Meters Million Gallons ¹ Mega Liters ¹ Imperial Gallons Million Imperial Gallons ¹	Second Minute Hour Day	Gallons Gallons x 10 Gallons x 100 Gallons x 1000 Million Gallons Liters Kilo Liters Mega Liters Barrels (42 gallons) Cubic Meters	Cubic Meters x 1000 Cubic Feet Cubic Feet x 1000 Million Cubic Feet Imperial Gallons Imperial Gallons x 1000 Million Imperial Gallons Acre Inch Acre Foot Fluid Ounce	
	Bidirectional	Forward Total, Reverse Total, Net Total, Batch Forward Total, Batch Reverse Total ²				
Power		One lithium 7.2V 'D' size battery pac	k, replaceable.			
Scaled Pulse	Signal	Current sinking pulse, isolated, 36 Vdc at 10 mA max				
Output	Pulse Rates	User-scalable from 0.1 to 99,999.9 volume units/pulse. Pulse width varies with output frequency, 150 pulses/sec max				
Cable	Optional Output Cable	20ft (6m) standard length polyurethane jacketed cable—for power and outputs. (Lengths up to 200' (60 m) available.)				
Conductivity		>20 microSiemens/cm				
Empty Pipe Detection		Hardware/software, conductivity-based				
Regulatory		Certified to NSF/ANSI standard 61 and NSF 372 (Stainless only with EPDM O-ring. Viton pending).				
Environmental		IP67				

^{*} Specifications subject to change. Please consult our website for the most current data (seametrics.com).

Flow Range*

Nominal Pipe Size	4"	6"	8"	10"	12"
Low Flow Cutoff GPM	19.3	43.11 2.72	77.1	120.5	173.5
Low Flow Cutoff LPS	1.22		4.86	7.6	10.95
Min GPM	64.3	144.6	257	401.6	578.3
Min LPS	4.1	9.1	16.2	25.3	36.5
Max GPM Max LPS	578 36.5	1301 82.1	2313 145.9	3614 228	5204 328.3



Upstream straight pipe is selected during initial setup. Upstream options are 5X or 10X the diameter and are based on the amount of straight pipe available in either new or propeller meter replacement installation. Downstream straight pipe requirement is 2X the diameter.

See programming setup for details.

253.872.0284 seametrics.com

¹ Rate Time Unit is available in Day only.

² Forward and reverse flow totals are non-resettable. Batch forward and batch reverse totals can be reset. Kynar is a registered trademark of Arkema, Inc.

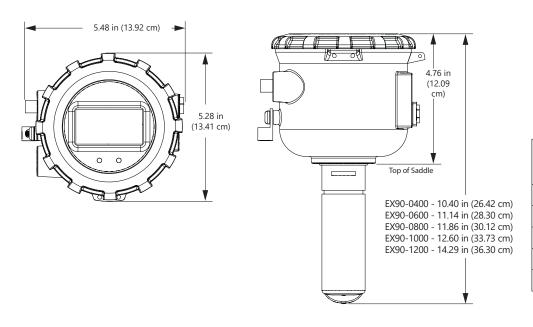


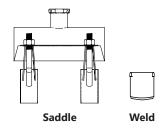




Quickly and easily change Total Volume Units, Flow Rate Units, Pulse Output Scaling, and many other settings using the two light sensor button controls on the display panel.

Dimensions





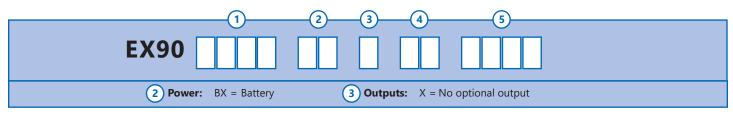
Saddle Size	Saddle Range	Carbon or 316 SS Weld Fitting
4"	4.00"- 4.90"	4"
6"	6.00"- 6.90"	6"
8"	8.00" - 9.05"	8"
10"	10.00" - 11.10"	10"
12"	12.10" - 13.20"	12"

Consult factory if your OD does not match.

253.872.0284 seametrics.com



How to Order Worksheet



Saddle Included

(1)	(2)	(3)	(4)	(5)
Size	Power	Optional Output (Comes standard with one pulse output)	Options	Power/Output Cable (Must select one)
-0400 4"	-BX	-X (requires single cable for pulse output)	-XX None	-0000 No Cable (Cable required for power/output)
-0600 6"			-01 Data Logger	-0064 6 meter (20 ft)
-0800 8"				-0154 15 meter (50 ft)
-1000 10"				-0304 30 meter (100 ft)
-1200 12"				-0454 45 meter (150 ft)
				-0604 60 meter (200 ft)

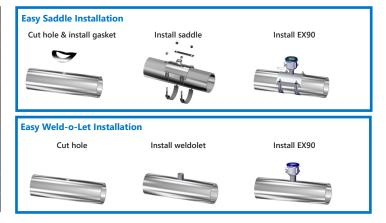
Order with Weldolet (Select weldolet type below)

(1)	(2)	(3)	(4)	(5)
Size	Power	Optional Output (Comes standard with one pulse output)	Options	Power/Output Cable (Must select one)
-040R 4"	-BX	-X (requires single cable for pulse output)	-XX None	-0000 No Cable (Cable required for power/output)
-060R 6"			-01 Data Logger	-0064 6 meter (20 ft)
-080R 8"				-0154 15 meter (50 ft)
-100R 10"				-0304 30 meter (100 ft)
-120R 12"				-0454 45 meter (150 ft)
				-0604 60 meter (200 ft)

Note 1: All meters are factory set for gallons per minute (GPM) rate and gallons total. If other units are required, they can be programmed in the field.

Note 2: The EX90 can be externally powered by connecting DC power with the power/output cable. Batteries then serve as backup power.

WELDOLET #	DESCRIPTION
104122-04-CS	Weldolet Kit, Carbon Steel 4"
104122-04-SS	Weldolet Kit, Stainless Steel 4"
104122-06-CS	Weldolet Kit, Carbon Steel 6"
104122-06-SS	Weldolet Kit, Stainless Steel 6"
104122-08-CS	Weldolet Kit, Carbon Steel 8"
104122-08-SS	Weldolet Kit, Stainless Steel 8"
104122-10-CS	Weldolet Kit, Carbon Steel 10"
104122-10-SS	Weldolet Kit, Stainless Steel 10"
104122-12-CS	Weldolet Kit, Carbon Steel 12"
104122-12-SS	Weldolet Kit, Stainless Steel 12"



User is responsible for reviewing end use application with their supplier for product suitability.