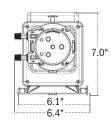
S SERIES SPECIFICATIONS

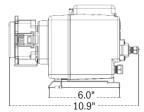
STENNER PUMPS

S30 Models

Shipping Weight 9 lbs (3.7 kg)



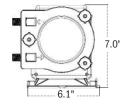


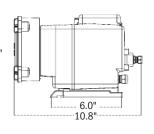


S40 Models

Shipping Weight 9 lbs (3.7 kg)







AGENCY LISTINGS









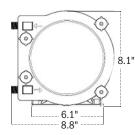


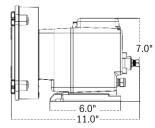
Listings vary by model

S50 Models

Shipping Weight 14 lbs (6.3 kg)







FEATURES

- · Operational mode options: 4-20mA, 0-10VDC, dry contact, hall effect signals, cycle timer, 7 day/24 hour timer and manual
- · Backup pump capability
- · Standby input option to stop or start pump remotely
- · Leak detection with dedicated output relay
- · Modbus RTU over RS-485 capable (accessory required)
- · Performance indicators with optional dry contact output relays
- · Password protection
- · Totally enclosed housing, NEMA 4X
- · 2 year warranty
- · Self-priming, does not lose prime or vapor lock
- · Pumps off-gassing solutions and can run dry
- · 3-point roller design assists with anti-siphon
- · Simple tube replacement
- · Output reproducibility

SPECIFICATIONS

Flow Rate Output Control Varies per control mode; digital keypad Reproducibility $\pm 2\%$

Maximum Working Pressure 25 psi (1.7 bar), 100 psi (6.9 bar) **Maximum Operating Temperature** 104°F (40°C)

Maximum Suction Lift 25 ft (7.6 m) vertical lift, based on water

Motor Type Brushless DC motor

Shaft rpm (average maximum) 45

Duty Cycle Continuous

Maximum Viscosity 1500 Centipoise

Motor Voltage (Amp Draw)

120V 60Hz 1PH (0.6), 230V 50Hz 1PH (0.3)

Hall Effect Max. Input Frequency 100 KHz

Pulse Duration Required 10 milliseconds

Minimum duration required for pump to read signal.

Power Cord Type 120V 60Hz SJTOWA, 230V 50Hz H05RN-F

Power Cord Plug End 120V 60Hz 5-15P, 230V 50Hz CEE7/7

Power Cord Length 6 ft (1.8 m)

Classification Indoor/Outdoor

This information is not intended for specific application purposes. Stenner Pump Company reserves the right to make changes to prices, products, and specifications at any time without prior notice.

S SERIES SPECIFICATIONS



MATERIALS OF CONSTRUCTION

All Housings Polycarbonate

Pump Tube (\$30) Santoprene* (FDA approved), or Versilon* (\$40, 50) Santoprene* (FDA approved)

Check Valve Duckbill (\$30) Santoprene® (FDA approved), or Pellethane®

Ball Check Valve Components (\$40, \$50)

- Ceramic ball (FDA approved); Tantalum spring; FKM seat & O-ring OR
- Ceramic ball (FDA approved); Stainless steel spring; EPDM seat; Santoprene® O-ring

Pump Head Rollers (\$30, \$40) Polyethylene (\$50) Polycarbonate

Guide Rollers (\$40, \$50) Polyethylene

Suction/Discharge Tubing, Ferrules Polyethylene (FDA approved)

Tube Fittings, Injection Fittings PVC or Polypropylene (both NSF listed)

Connecting Nuts PVC or Polypropylene (both NSF listed)

3/8" Adapter (\$30) PVC or Polypropylene (both NSF listed)

Suction Line Strainer and Cap PVC or Polypropylene (both NSF listed); ceramic weight

All Fasteners Stainless steel

Pump Head Latches (\$30) Polypropylene

Pump Head Thumb Screws (\$40, \$50) Stainless steel; PVC

Pump Head Support and Transition Sleeve (\$40, \$50) Santoprene®

Tube Pull (S40, S50) PVC

Leak Detect Components (\$30) Hastelloy® (\$40, \$50) Hastelloy®; stainless steel

NOTE: Refer to the chemical guide for material compatibility.

Santoprene" is a registered trademark of Celanese International Corporation. Versilon" is a registered trademark of Saint-Gobain Performance Plastics. Pellethane" is a registered trademark of Lubrizol Advanced Materials, Inc. Hastelloy" is a registered trademark of Havnes International. Inc.

ACCESSORIES

S30 Models

- 3 Connecting Nuts 1/4" & 3 Ferrules 1/4" or 6 mm Europe or 3 Connecting Nuts & 2 Adapters 3/8"
- 1 Injection Fitting 25 psi (1.7 bar) max. or 1 Duckbill Check Valve 100 psi (6.9 bar) max.
- 1 Weighted Suction Line Strainer 1/4", 3/8" or 6 mm Europe
- 20' Suction/Discharge Tubing 1/4" or 3/8", white or UV black or 20' Suction/Discharge Tubing 6 mm white *Europe*
- 1 Additional Pump Tube
- 2 Additional Latches
- 1 Mounting Bracket
- 1 Quick Start Guide

S40, S50 Models

- 3 Connecting Nuts 3/8"
- 1 Ball Check Valve 3/8"
- 1 Weighted Suction Line Strainer 3/8"
- 20' Suction/Discharge Tubing 3/8", white or UV black
- 1 Additional Pump Tube
- 1 Mounting Bracket
- 1 Quick Start Guide

Download S Series Manual www.stenner.com

FLOW RATE OUTPUTS

25 psi (1.7 bar) maximum

Pump Prefix	Pump Tube	Turndown Ratio	Gallons per Day	Gallons per Hour	Ounces per Hour	Ounces per Minute	Liters per Day	Liters per Hour	Milliliters per Hour	Milliliters per Minute
S3003	3	100:1	0.40-40.0	0.017-1.67	2.13-213.0	0.036-3.56	1.51-151.0	0.063-6.31	63.09-6309.0	1.05-105.0
S3004	4	100:1	0.60-60.0	0.025-2.50	3.20-320.0	0.053-5.33	2.27-227.0	0.095-9.46	94.64-9464.0	1.58-158.0
S3005	5	100:1	0.85-85.0	0.035-3.54	4.53-453.0	0.076-7.56	3.22-322.0	0.134-13.41	134.07-13,407.0	2.23-223.0
S405X	5X	100:1	1.5-150.0	0.06-6.25	8.0-800.0	0.13-13.33	5.7-567.0	0.24-23.66	236.59-23,659.0	3.94-394.0
S505G	5G	100:1	3.2-315.0	0.133-13.13	17.07-1680.0	0.284-28.00	12.11-1192.0	0.505-49.68	504.72-49,684.0	8.41-828.0

Approximate outputs @ 50/60Hz

100 psi (6.9 bar) maximum

Pump Prefix	Pump Tube	Turndown Ratio	Gallons per Day	Gallons per Hour	Ounces per Hour	Ounces per Minute	Liters per Day	Liters per Hour	Milliliters per Hour	Milliliters per Minute
S3001	1	100:1	0.05-5.0	0.002-0.21	0.27-27.0	0.004-0.44	0.19-19.0	0.008-0.79	7.89-789.0	0.13-13.0
S3002	2	100:1	0.17-17.0	0.007-0.71	0.91-91.0	0.015-1.51	0.64-64.0	0.027-2.68	26.81-2681.0	0.45-45.0
S3007	7	100:1	0.40-40.0	0.017-1.67	2.13-213.0	0.036-3.56	1.51-151.0	0.063-6.31	63.09-6309.0	1.05-105.0
S407X	7X	100:1	0.60-60.0	0.03-2.50	3.2-320.0	0.053-5.34	2.3-227.0	0.09-9.46	94.64-9464.0	1.58-158.0
S507G	7G	100:1	1.3-125.0	0.054-5.21	6.93-667.0	0.116-11.11	4.92-473.0	0.205-19.72	205.04-19,716.0	3.42-329.0
			Approximate outputs @ FO/COUL							

Approximate outputs @ 50/60Hz

